

User guide for video consultation with Yishun Health

Version 1.3 - May 2020

Contents

3
4
6
9
. 10
. 17
.22
.23
.24
.25
-

Introduction

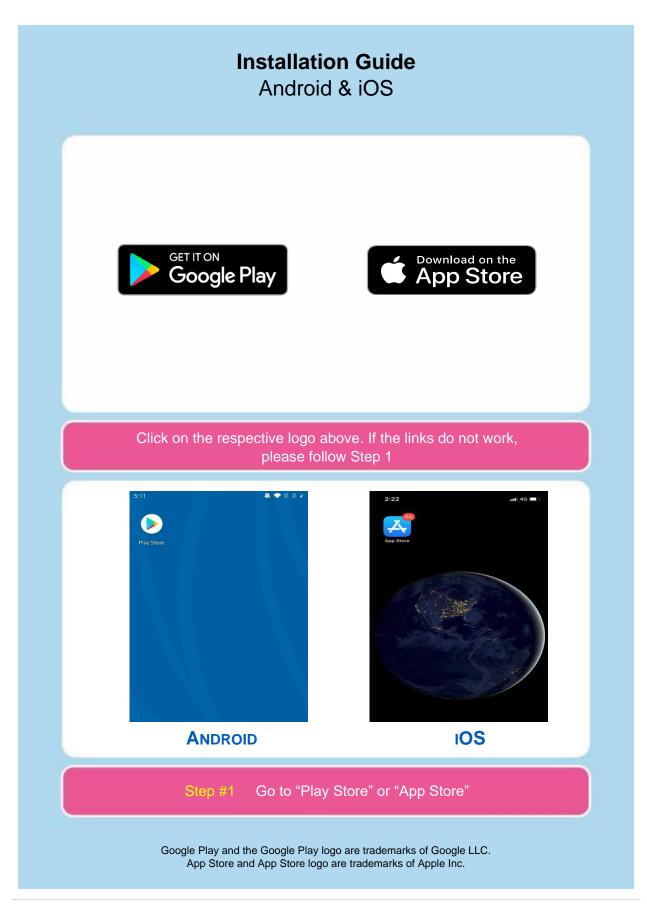
Yishun Health¹ provides video consultation as an option for our existing patients, when inperson visits are inconvenient. This allows our healthcare workers to continue to review and provide advice, even if they cannot meet face-to-face with a patient.

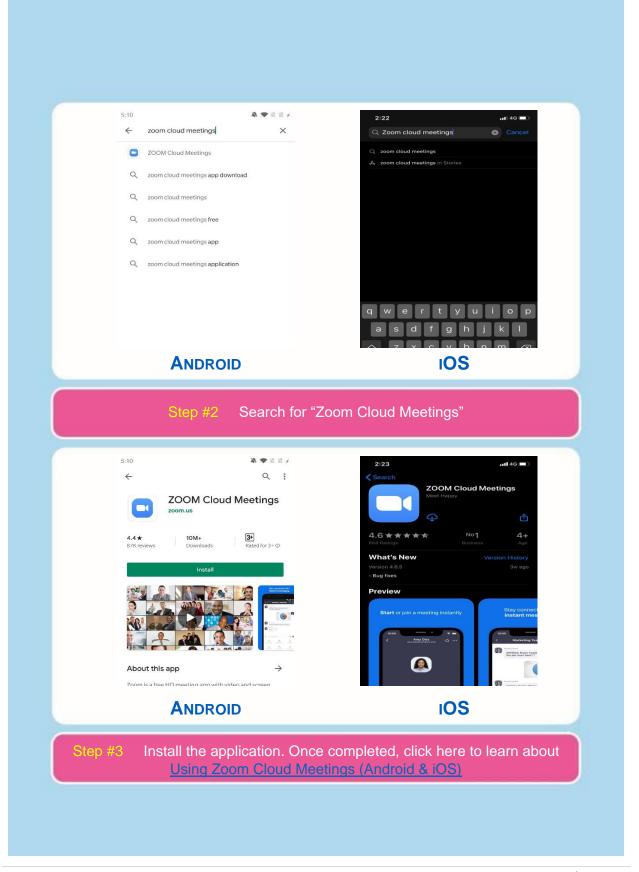
Our staff will inform you if you are deemed suitable for video consultation, based on clinical conditions and/or other criteria. We will arrange for a suitable date and time with eligible patients over the phone.

Video consultation in Yishun Health is supported by the application "Zoom Cloud Meetings". This user guide provides information on how to install and use the application "Zoom Cloud Meetings".

Please refer to Zoom's privacy notice via https://zoom.us/privacy.

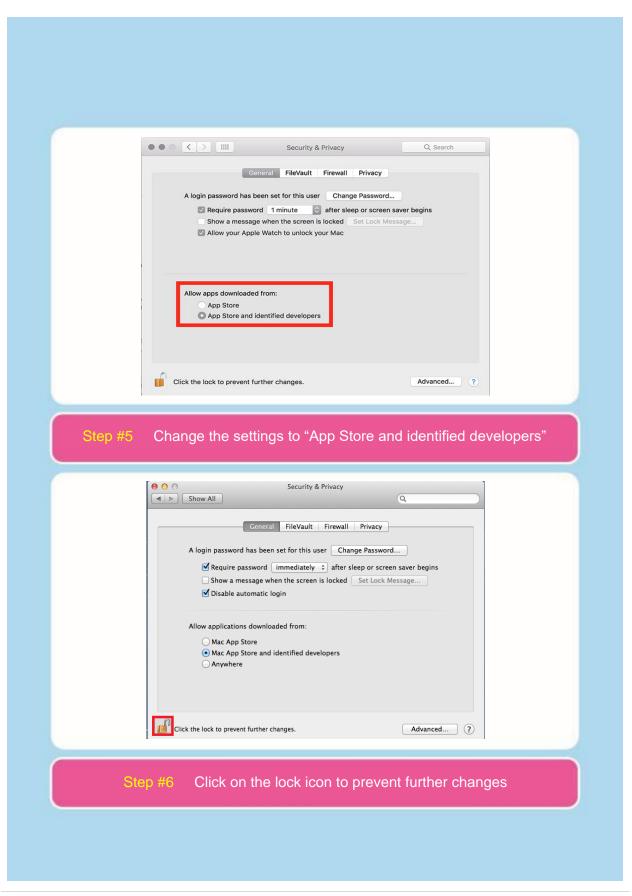
¹ Yishun Health is a network of medical institutions and health facilities under the National Healthcare Group. It comprises Admiralty Medical Centre, Khoo Teck Puat Hospital and Yishun Community Hospital.





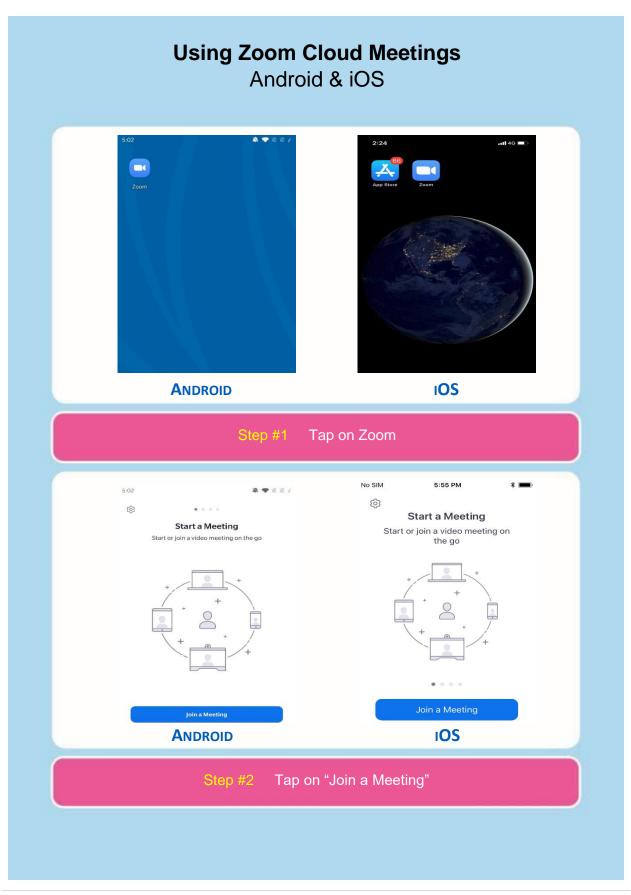
	Pre-Installation Guide Mac
	Finder File Edit View Go Window About This Mac System Preferences App Store Recent Items Force Quit て第3 Sleep Restart Shut Down
Step #1	Click on Apple icon then "System Preferences"
	Image: General Desktop & Dock Image: Mission Control Image: Language & Security & Privacy Image: Spotlight & Notifications Image: Displays
	iCloud Internet Accounts App Store Network Bluetooth Extensions Sharing Users & Groups Parental Controls Siri Image: Siri Date & Time Machine Image: Siri M
	Step #2 Click on "Security & Privacy"

C Search
General FileVault Firewall Privacy
A login password has been set for this user Change Password
Allow apps downloaded from: App Store • App Store and identified developers
Click the lock to make changes.
Step #3 Click the lock icon at the bottom left
System Preferences is trying to unlock Security & Privacy preferences. Type your password to allow this.
Security & Privacy preferences. Type your password to allow this.
Security & Privacy preferences. Type your
Security & Privacy preferences. Type your password to allow this.
Security & Privacy preferences. Type your password to allow this. Name: Admin Password:
Security & Privacy preferences. Type your password to allow this. Name: Admin Password:



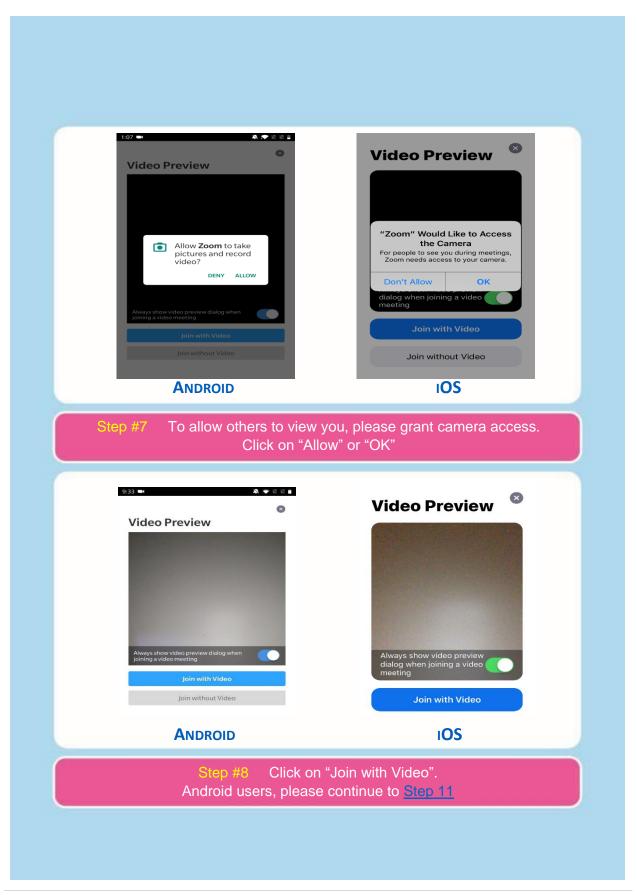
Installation Guide Mac & Windows

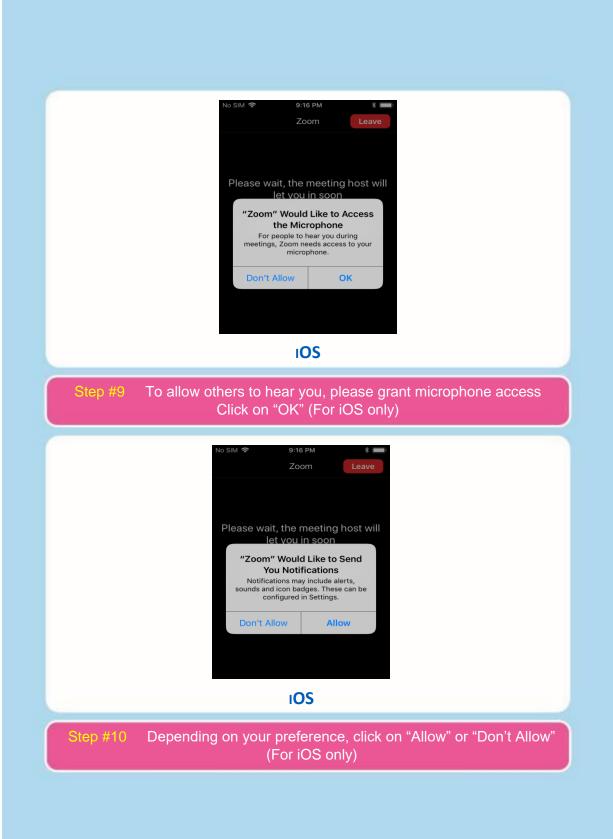
- 1. Visit the <u>Download Center</u>.
- 2. Search for "Zoom Client for Meetings" and click "Download".
- 3. Open the downloaded file. It is typically saved to your Downloads folder.
- 4. Follow the prompts to install the application on your computer. Once installation has been completed, click this link on <u>Using Zoom Cloud Meetings (Mac & Windows)</u>.



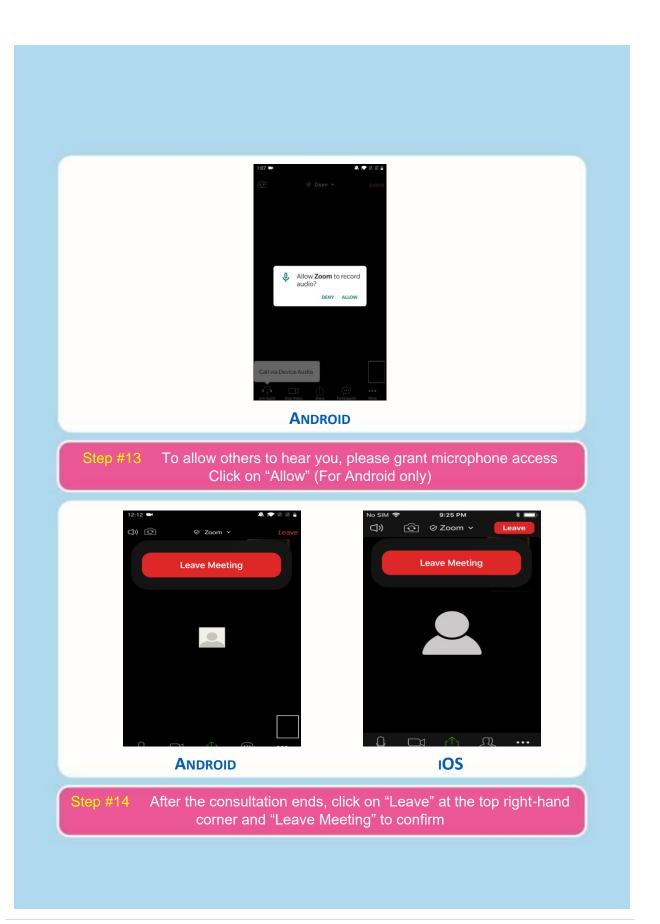
< Join a Meeting Meeting ID	No SIM ♥ 10:24 PM ★
Join with a personal link name	Manifest ID
John Lim	Meeting ID
Join Meeting	Join with a personal link name
If you received an invitation link, tap on the link to join the meeting.	John Lim
JOIN OPTIONS Don't Connect To Audio	
Turn Off My Video	Join
	If you received an invitation link, tap on the link again to join the meeting
	JOIN OPTIONS
	Don't Connect To Audio
	Turn Off My Video
ANDROID	IOS
video" are off. Enter the meeting	
video" are off. Enter the meetin 9:32 Join a Meeting 138:364:571 Join with a personal link name John Lim	g ID provided and your name
video" are off. Enter the meetin 9:32 Join a Meeting 138 364 571 Join with a personal link name John Lim Join Meeting If you received an invitation link, tap on the link to join the	g ID provided and your name
video" are off. Enter the meetin 9:32 Solution States of the second st	g ID provided and your name
video" are off. Enter the meetin 9:32 Join a Meeting 138 364 571 Join with a personal link name John Lim Join Meeting If you received an invitation link, tap on the link to join the	g ID provided and your name
video" are off. Enter the meetin 9:32 Join a Meeting 138 364 571 Join with a personal link name John Lim Join Meeting If you received an invitation link, tap on the link to join the meeting. JOIN OPTIONS	g ID provided and your name
video" are off. Enter the meetin 9:32 Join a Meeting 138 364 571 Join with a personal link name John Lim Join Meeting If you received an invitation link, tap on the link to join the meeting. JOIN OPTIONS Don't Connect To Audio	g ID provided and your name
video" are off. Enter the meetin 9:32 Join a Meeting 138 364 571 Join with a personal link name John Lim Join Meeting If you received an invitation link, tap on the link to join the meeting. JOIN OPTIONS Don't Connect To Audio	g ID provided and your name No SIM Concel Join a Meeting 253 846 040 Join with a personal link name John Lim I you received an invitation link, tap on the link again to join the meeting
video" are off. Enter the meetin 9:32 Join a Meeting 138 364 571 Join with a personal link name John Lim Join Meeting If you received an invitation link, tap on the link to join the meeting. JOIN OPTIONS Don't Connect To Audio	g ID provided and your name No SIM € 6:42 PM * Cancel Join a Meeting 253 846 040 ✓ Join with a personal link name John Lim If you received an invitation link, tap on the link again to join the meeting JOIN OPTIONS





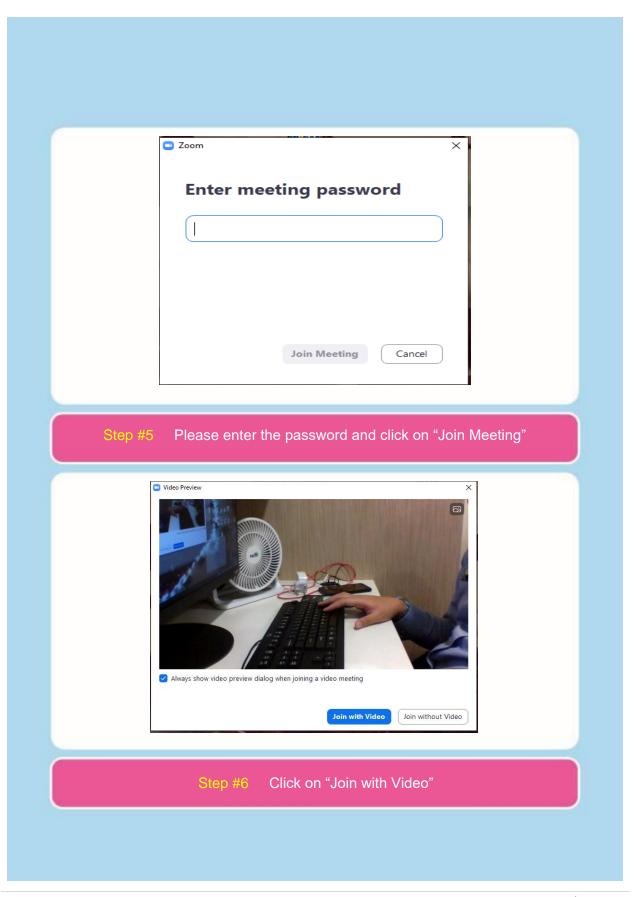




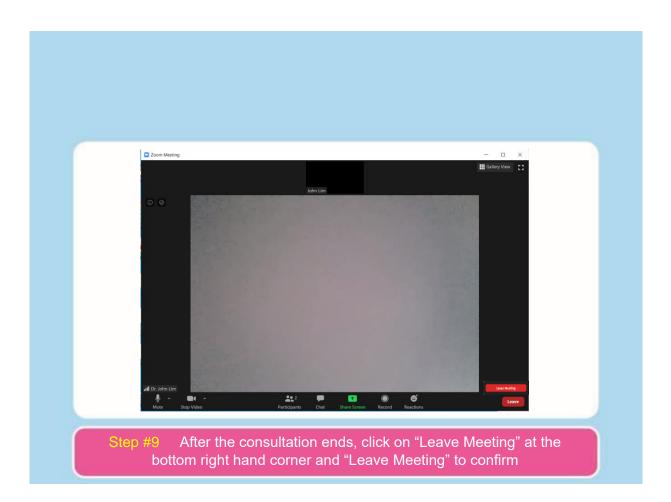


Using	Zoom Cloud Meetings Mac & Windows
Best match Image: Start Zoom App Image: Start Zoom Image: Start Zoom	Image: Construction Image: Constr
Zoom Cloud Meetings	- C X ZOOM Join a Meeting Sign In
Step	<pre>////////////////////////////////////</pre>

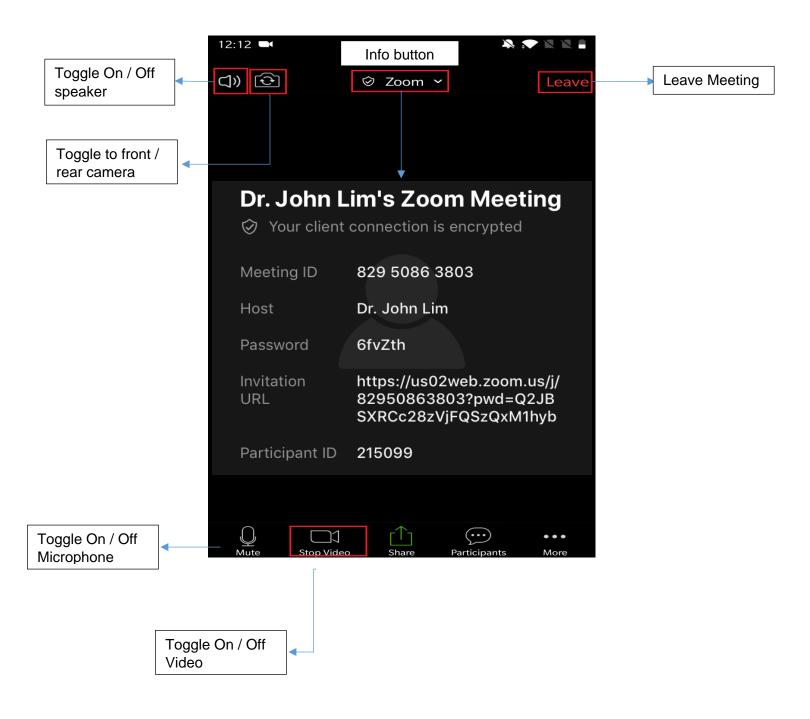
Join Meeting
Enter meeting ID or personal link name
Enter your name
Remember my name for future meetings
 Do not connect to audio Turn off my video
Join Cancel
Ensure that settings for "Do not connect to audio" and "Turn off video" are off. Enter the meeting ID provided and your name
video" are off. Enter the meeting ID provided and your name
video" are off. Enter the meeting ID provided and your name
video" are off. Enter the meeting ID provided and your name Image: State of the state of th
video" are off. Enter the meeting ID provided and your name Join Meeting 316-331-544 Your Name John Doe
video" are off. Enter the meeting ID provided and your name Image: State of the state of th
video" are off. Enter the meeting ID provided and your name Join Meeting 316-331-544 Your Name John Doe Remember my name for future meetings Do not connect to audio Turn off my video
video" are off. Enter the meeting ID provided and your name Join Meeting 316-331-544 Your Name John Doe Image: Comment of the set
video" are off. Enter the meeting ID provided and your name Join Meeting 316-331-544 Your Name John Doe Remember my name for future meetings Do not connect to audio Turn off my video



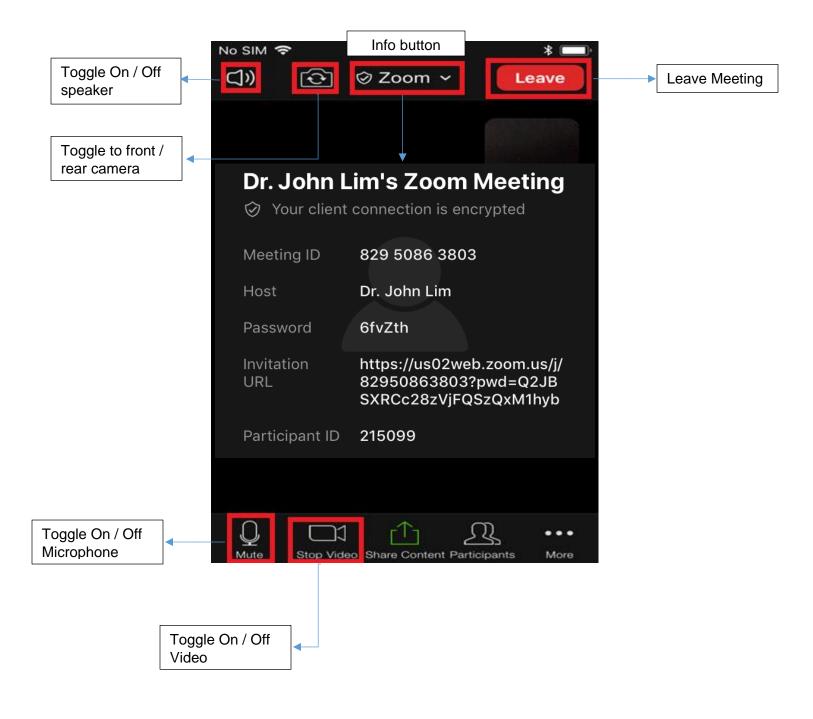
🖸 Zoom M	eeting		- 0 ×	
	Please wait, the meeting he	ost will let you ir	i soon.	
	Dr. John Lim's Zo	oom Meeting		
	8/5/202	20		
	Test Computer	r Audio		
Step #7	ou will be redirected to a wa your healthcar ^{Audio}	aiting room befor 'e provider	e being admitted	by
	your healthcar	aiting room befor e provider		by
	your healthcar	e provider		by
	your healthcar	re provider		by
	your healthcar Audio Join with Compu	re provider		by
	your healthcar Audio Join with Compu	re provider		by



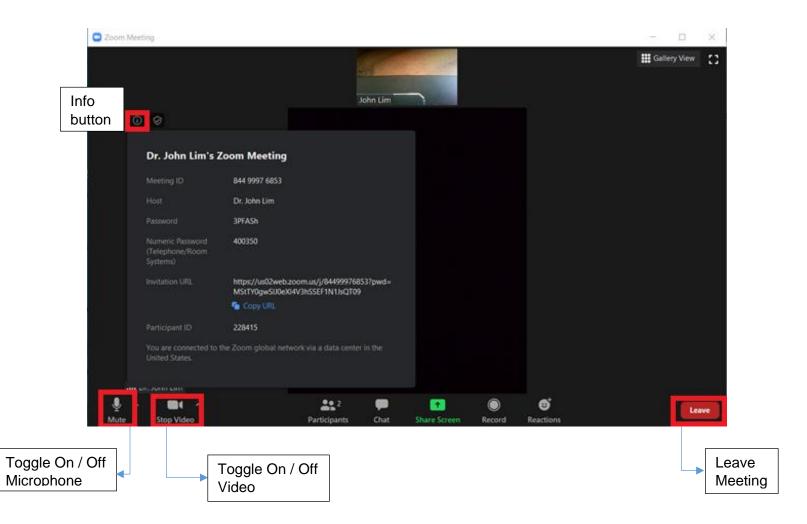
Functions within Zoom Cloud Meetings Android



Functions within Zoom Cloud Meetings iOS



Functions within Zoom Cloud Meetings Mac & Windows



Tips to improve your video consultation

- 1. Avoid typing on your keyboard (if you are using a PC or laptop). Turn off all music/sounds and use a room with no or minimal background noise. Use a headphone or earpiece with a microphone with your PC/laptop or tablet/smartphone if possible.
- 2. If you cannot hear your healthcare provider clearly, check whether your device or headphone/earpiece volume is too low.
- 3. Ensure that you are in a room with good lighting, especially on your face. Ensure that you are not under a shadow or have any lights behind you (i.e. no backlighting). If your room is dark, use a lamp to light up your face (but not directly shining into your eyes).
- 4. If you are using a tablet/smartphone for the video consultation, use a stand to hold it up, or prop the tablet/smartphone up, so that your hands are free.
- 5. If a stable Wi-Fi connection is available (e.g. using your home Wi-Fi), choose this over a 4G connection. It also helps to conserve your mobile data subscription.
- 6. If your session is prematurely terminated due to connection issues, your healthcare provider will contact you.
- 7. For more enquiries, please speak to the Yishun Health staff who had contacted you for your video consultation.